

# **REGIONAL REPORT**

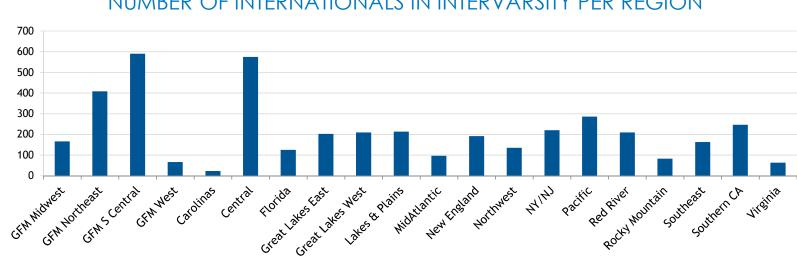
"ISM At A Glance"

Prepared by Sharon Messmore June 2017

## NATIONAL SUMMARY

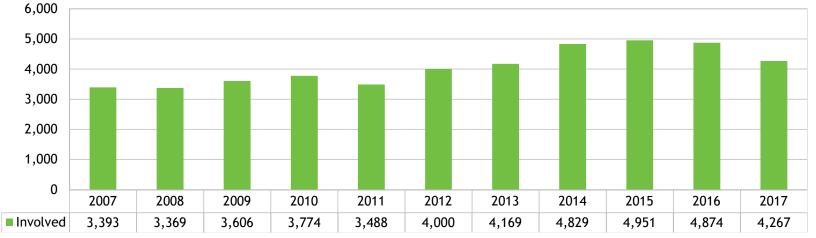


All data from the 2017 Annual Field Report, "Internationals Involved" and 2017 AFR ISM Extension



#### NUMBER OF INTERNATIONALS IN INTERVARSITY PER REGION

**10 YEAR TREND IN OVERALL INTERNATIONAL INVOLVEMENT** 



## **TOP 20 SCHOOLS**

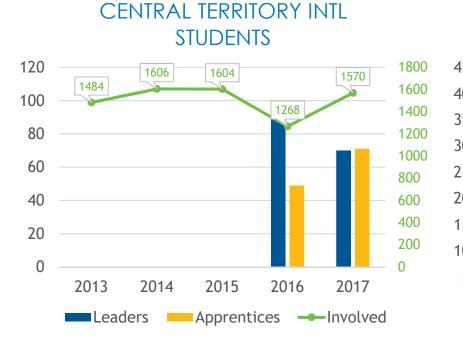


Schools with 1,000+ internationals, data from the 2016 Open Doors report on Educational Exchange

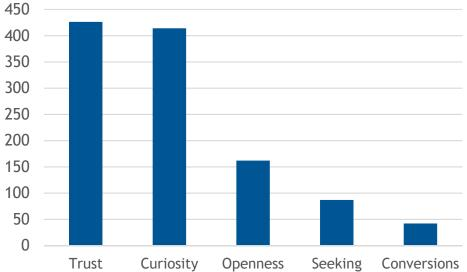
School	State	Internationals
1 New York University	NY	15,543
2 University of Southern California	a CA	13,340
3 Arizona State University	AZ	12,751
4 Columbia University	NY	12,740
5 University of Illinois-Urbana Cha	mpaign IL	12,085
6 Northeastern University	MA	11,702
7 University of California -Los Ang	eles CA	11,513
8 Purdue University -West Lafayet	te IN	10,563
9 Boston University	MA	8,455
10 University of Washington	WA	8,259
11 Michigan State University	MI	8,256
12 University of Texas -Dallas	ТХ	8,145
13 Pennsylvania State University	PA	8,084
14 University of Michigan -Ann Arbo	or MI	7,630
15 University of California -San Die	go CA	7,556
16 Univeristy of California -Berkele	у СА	7,313
17 Indiana University -Bloomington	IN	7,159
18 Ohio State University -Columbus	ОН	7,117
19 Carnegie Mellon University	PA	7,051
20 University of Minnestoa -Twin Ci	ities MN	7,037

## **CENTRAL TERRITORY**





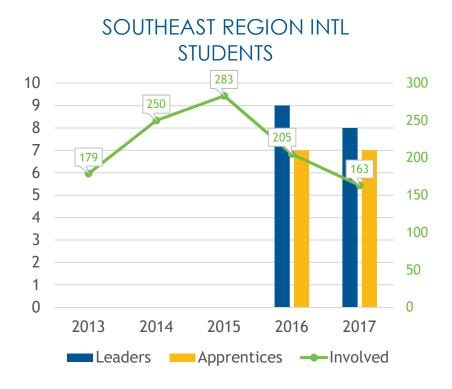
#### EVANGELISM AMONG CENTRAL TERRITORY INTERNATIONALS



Total Intls in Region (from 1,000+ schools)	140,333
Internationals as Percentage of all InterVarsity Students	10.9%
Number of Chapters with 5+ ISM activity /Total Chapters	82 / 349

## SOUTHEAST





#### 

Total Intls in Region (from 1,000+ schools)	33,394
Internationals as Percentage of InterVarsity Students	11.2%
Number of Chapters with 5+ ISM activity /Total Chapters	7 /50

## **SOUTHEAST (CONTINUED)**



Schools with 1,000+ internationals, data from the 2016 Open Doors report on Educational Exchange \*denotes the presence of an InterVarsity chapter

#### LOUISIANA

Louisiana State University and A&M College	2,139
Tulane University	1,531
TENNESSEE	
*University of Tennessee -Knoxville	1,605
*Vanderbilt University	1,561
Middle Tennessee State University	1,240
*Tennessee Technological University	1,065
ALABAMA	
*University of Alabama -Tuscaloosa	1,658
Auburn University -Auburn	1,639
KENTUCKY	
*University of Kentucky	2,340
Western Kentucky University	1,522
Murray State University	1,224
GEORGIA	
*Georgia Institute of Technology	5,979
*Emory University	2,783
*Savannah College of Art and Design	2,636
*University of Georgia	2,391
*Georgia State University	2,081

#### InterVarsity Chapters with 5+ Internationals Involved Fiscal Year 16-17

School	Chapter	2016	2017	% Chg.
Berea College	IVCF	4	7	75%
Georgia State Univ.	UNDRGRAD	0	6	
Jackson State Univ.	IVCF	5	0	-100%
Pellissippi St Tech Community College	InterVarsity	1	8	700%
Savannah College of Art & Design Atlanta	InterVarsity at SCAD- Atlanta	7	1	-85.7%
Univ. of Kentucky	INTL	15		-100%
Univ. of Louisville	INTL	122	63	-48.4%
Univ. of Memphis	ISM	29	51	75.9%
Univ. of Mississippi	IVCF	2	6	200%
Vanderbilt Univ.	AACF	5	5	0%
TOTAL # OF 5+ CHAPTERS		6	7	16.7%