

"ISM At A Glance"

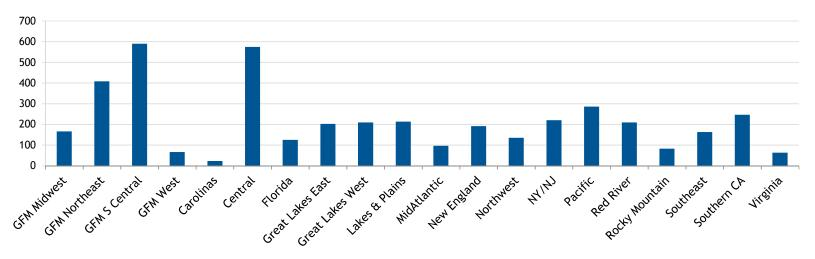
Prepared by Sharon Messmore
June 2017

NATIONAL SUMMARY



All data from the 2017 Annual Field Report, "Internationals Involved" and 2017 AFR ISM Extension

NUMBER OF INTERNATIONALS IN INTERVARSITY PER REGION



10 YEAR TREND IN OVERALL INTERNATIONAL INVOLVEMENT



TOP 20 SCHOOLS



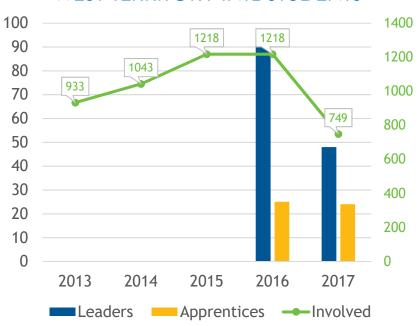
Schools with 1,000+ internationals, data from the 2016 Open Doors report on Educational Exchange

School	State	Internationals
1 New York University	NY	15,543
2 University of Southern California	CA	13,340
3 Arizona State University	AZ	12,751
4 Columbia University	NY	12,740
5 University of Illinois-Urbana Champaign	IL	12,085
6 Northeastern University	MA	11,702
7 University of California -Los Angeles	CA	11,513
8 Purdue University -West Lafayette	IN	10,563
9 Boston University	MA	8,455
10 University of Washington	WA	8,259
11 Michigan State University	MI	8,256
12 University of Texas -Dallas	TX	8,145
13 Pennsylvania State University	PA	8,084
14 University of Michigan -Ann Arbor	MI	7,630
15 University of California -San Diego	CA	7,556
16 Univeristy of California -Berkeley	CA	7,313
17 Indiana University -Bloomington	IN	7,159
18 Ohio State University -Columbus	OH	7,117
19 Carnegie Mellon University	PA	7,051
20 University of Minnestoa -Twin Cities	MN	7,037

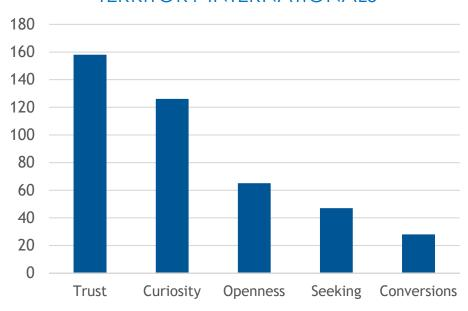
WEST TERRITORY







EVANGELISM AMONG WEST TERRITORY INTERNATIONALS

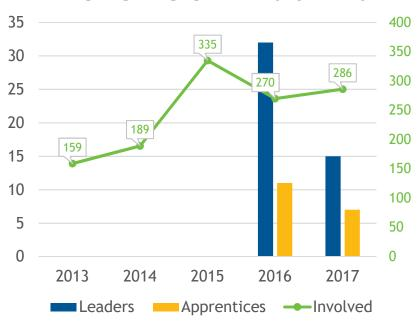


Total Intls in Region (from 1,000+ schools)	170,574
Internationals as Percentage of all InterVarsity Students	10.3%
Number of Chapters with 5+ ISM activity /Total Chapters	40 /172

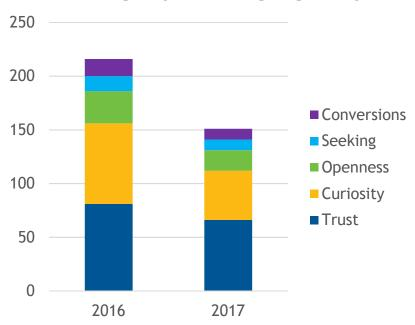
PACIFIC



PACIFIC REGION INTL STUDENTS



EVANGELISM IN PACIFIC INTLS



Total Intls in Region (from 1,000+ schools)	48,225
Internationals as Percentage of InterVarsity Students	14.3%
Number of Chapters with 5+ ISM activity /Total Chapters	13 /53

PACIFIC (CONTINUED)



Schools with 1,000+ internationals, data from the 2016 Open Doors report on Educational Exchange *denotes the presence of an InterVarsity chapter

HAWAII

ΠΑΨΑΙΙ	
*University of Hawaii -Manoa	1,236
Brigham Young University -Hawaii	1,009
University of Nevada -Las Vegas	1,169
CALIFORNIA (NORTHERN)	
*University of California -Berkeley	7,313
Academy of Art University	5,542
*University of California -Davis	5,381
*Stanford University	5,107
*San Jose State University	3,720
*De Anza College	2,921
*San Francisco State University	2,291
*University of San Francisco	2,055
*Diablo Valley College	1,773
International Technological University	1,667
*Foothill College	1,636
Santa Clara University	1,583
*California State University -East Bay	1,484
City College of San Francisco	1,213
*University of California -Santa Cruz	1,125

InterVarsity Chapters with 5+ Internationals Involved Fiscal Year 16-17

School	Chapter	2016	2017	% Chg.
California State Univ Chico	INTL	35	30	-14.3%
California State Univ Chico	IVCF	3	5	66.7%
Canada College	IVCF		9	
College of San Mateo	IVCF	5	13	160%
De Anza College	IVCF	6	9	50%
Diablo Valley College	IVCF	78	46	-41%
Foothill College	IVCF	5	15	200%
San Jose State Univ.	IVCF	9	3	-66.7%
Santa Rosa Junior College	IVCF	7	6	-14.3%
Sierra College	IVCF	8	23	187.5%
Stanford Univ.	UNDRGRAD	6	4	-33.3%
Univ. of California - Santa Cruz	IVCF	5	1	-80%
Univ. of California-Berkeley	INTL	4	15	275%
Univ. of California - Davis	ISM	34	22	-35.3%
Univ. of Hawaii - Manoa	INTL	15	35	133.3%
Univ. of the Pacific	IVCF	22	27	22.7%
Univ. of San Francisco	IVCF	6	2	-66.7%
TOTAL # OF 5+ CHAPTERS		14	13	-7.1%