

"ISM At A Glance"

Prepared by Sharon Messmore

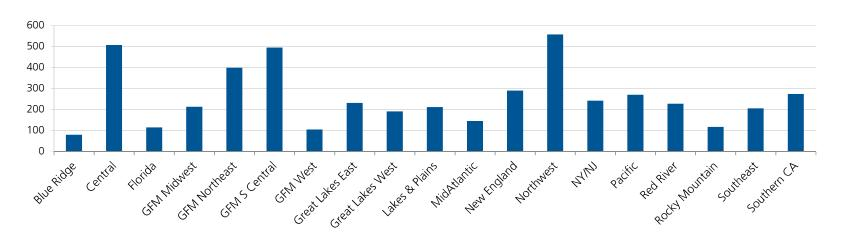
June 2016

NATIONAL SUMMARY

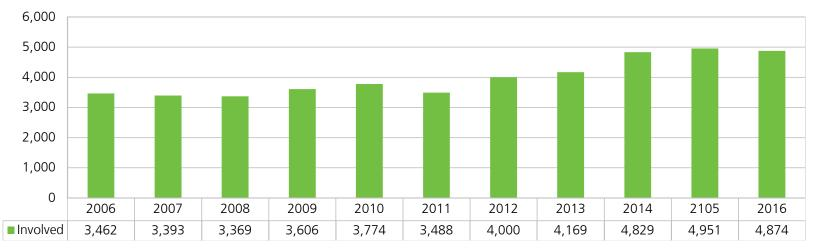


All data from the 2016 Annual Field Report, "Internationals Involved"

NUMBER OF INTERNATIONALS IN INTERVARSITY PER REGION

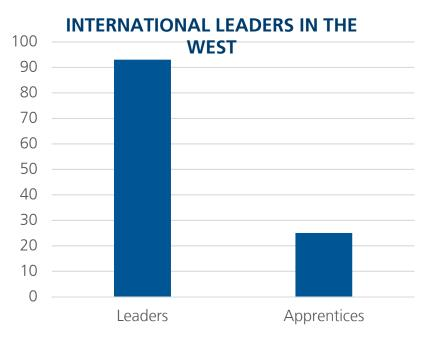


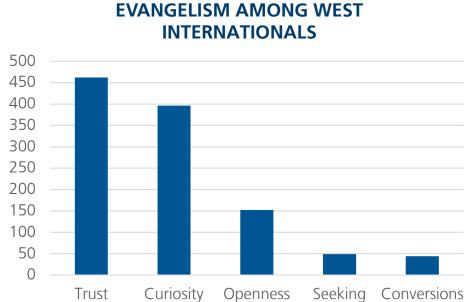
10 YEAR TREND IN OVERALL INTERNATIONAL INVOLVEMENT

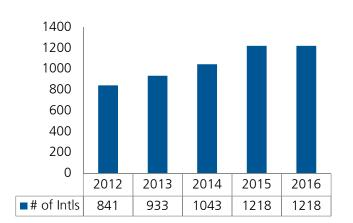


WEST CLUSTER





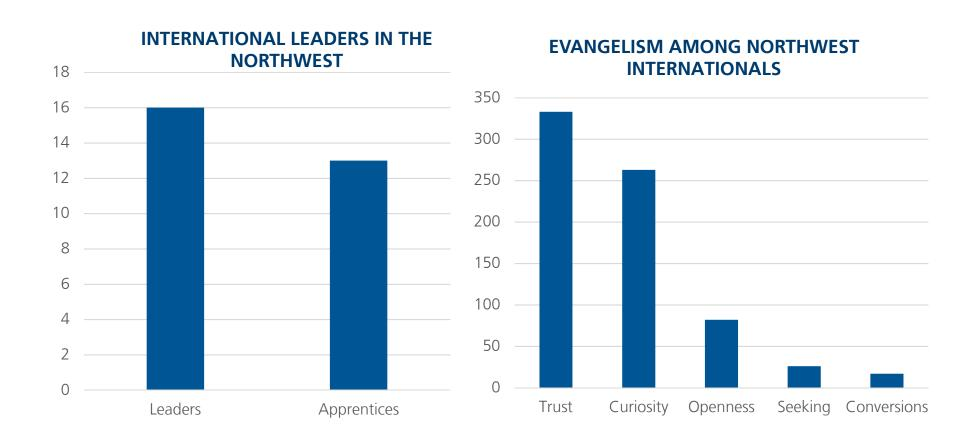




Total Intls in Region (from 1,000+ schools)	170,574	
Total Students in InterVarsity in Cluster	8,385	
Total Intls in InterVarsity in Cluster	1,218	
% Total Intls in Cluster / % Students in IV	<1%	15%
# of Chapters in Region	170	
# of Chapters with 5+ ISM activity	39 (23%)	

NORTHWEST

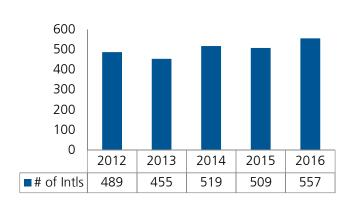




NORTHWEST (CONTINUED)



ISM 5-Year Trend in the Northwest



Total Intls in Region (from 1,000+ schools)	28,760	
Total Students in InterVarsity in Region	1,469	
Total Intls in InterVarsity in Region	557	
% Total Intls in Region / % Students in IV	2%	38%
# of Chapters in Region	30	
# of Chapters with 5+ ISM activity	10 (33%)	

InterVarsity Chapters with 10+ Internationals Involved Fiscal Year 15-16

School	Chapter	2016	2015	% Chg.
Oregon State Univ.	INTL	300	264	14%
Portland State Univ.	INTL	130	105	24%
Univ. of Washington	INTL	30	33	-9%
Washington State Univ.	INTL	26	18	44%
Univ. of Oregon	INTL	16	18	-11%
Evergreen State College	IVCF	7	15	-53%
Lewis and Clark College	UNDERGRAD	7	8	-13%
Willamette Univ.	INTL	6	7	-14%
Oregon State Univ.	IVCF	5	4	25%
Pierce College –Ft. Steilacoom	IVCF	5	4	25%
Reed College	IVCF	<5	6	
Univ. of Alaska –Fairbanks	IVCF	<5	6	

NORTHWEST (CONTINUED)

2,492



Schools with 1,000+ internationals, data from the 2015 Open Doors report on Educational Exchange

WASHINGTON

Portland State University

University of Washington	8,035
Washington State University	2,448
Seattle Central College	2,171
Green River Community College	1,736
Edmonds Community College	1,620
Bellevue College	1,086
Shoreline Community College	1,010
OREGON	
Oregon State University	4,135
University of Oregon	4,027