

# **REGIONAL REPORT**

"ISM At A Glance"

Prepared by Sharon Messmore June 2016

## **NATIONAL SUMMARY**

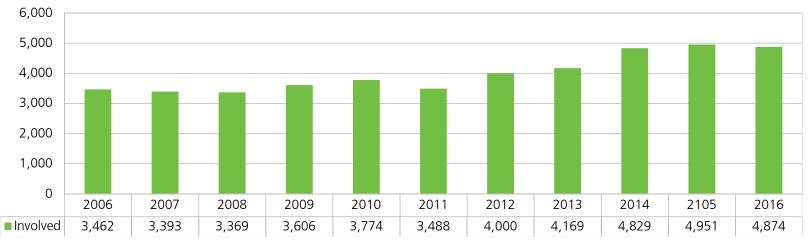


All data from the 2016 Annual Field Report, "Internationals Involved"

#### 600 500 400 300 200 100 ifte Red River Mountain Southeast me 0 New Froland GEN NOTTERST Southern CA GRM Midnest GEN Central BIVERIDGE Central Florida MidAtlantic Pacific Northwest 12 May al west akes tast west at a paint with a set of the set

## NUMBER OF INTERNATIONALS IN INTERVARSITY PER REGION

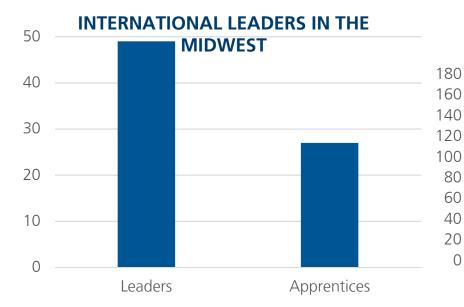
**10 YEAR TREND IN OVERALL INTERNATIONAL INVOLVEMENT** 



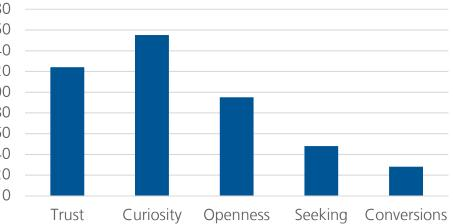
ISM At A Glance --- prepared June 2016

## **MIDWEST CLUSTER**





### EVANGELISM AMONG MIDWEST INTERNATIONALS



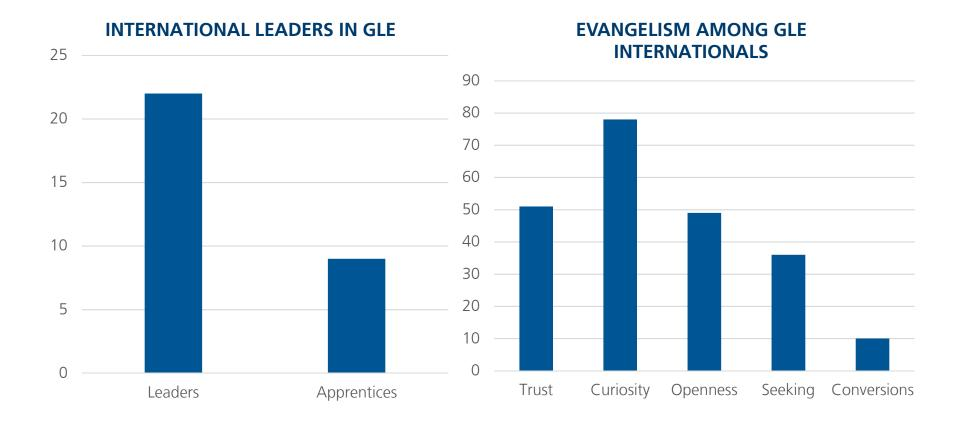
5 Year Trend



# Total Intls in Region<br/>(from 1,000+ schools)140,333Total Students in InterVarsity in<br/>Cluster8,317Total Intls in InterVarsity in Cluster633% Total Intls in Cluster / % Students in IV<.5%</td>% of Chapters in Region177# of Chapters with 5+ ISM activity41 (23%)







# **GREAT LAKES EAST (CONTINUED)**



## ISM 5-Year Trend in Great Lakes East



Total Intls in Region (from 1,000+ schools)	63,235	
Total Students in InterVarsity in Region	3,148	
Total Intls in InterVarsity in Region	231	
% Total Intls in Region / % Students in IV	<1%	7%
# of Chapters in Region	63	
# of Chapters with 5+ ISM activity	17 (27%)	

#### InterVarsity Chapters with 5+ Internationals Involved Fiscal Year 15-16

School	Chapter	2016	2015	% Chg.
Carnegie Mellon Univ.	UNDRGRAD	19	18	6%
Case Western Reserve Univ.	UNDERGRAD	10	3	233%
Cleveland State Univ.	Global ICF	28	36	-22%
College of Wooster	WCF	10	6	67%
Grand Valley State Univ.	IVCF	9	10	-10%
Michigan State Univ.	Asian Christian InterVarsity	6	10	-40%
Oakland Univ.	IVCF	7	11	-36%
Univ. of Michigan - Ann Arbor	AIV	5	7	-29%
Univ. of Michigan – Ann Arbor	ICF	23	17	35%
Univ. of Michigan – Flint	IVCF	10	13	-23%
West Virginia Univ.	ISM	42	37	14%
Hillsdale College	IVCF	7	2	250%
Columbus State Community College	IVCF	7	2	250%
Western Michigan Univ.	CBC	6	0	
Univ. of Akron	IVCF	6	2	200%
Ohio State Univ. – Columbus	ISM	6	2	200%
Oberlin College	OCF	5	3	67%
Univ. of Michigan –Dearborn	IVCF	<5	5	

## **GREAT LAKES EAST (CONTINUED)**



Schools with 1,000+ internationals, data from the 2015 Open Doors report on Educational Exchange

#### MICHIGAN

Michigan State University	8,146
University of Michigan -Ann Arbor	7,423
Wayne State University	2,782
Western Michigan University	1,967
Michigan Technological University	1,416
Central Michigan University	1,230
WEST VIRGINIA	
West Virginia University	2,224

#### OHIO

UNIO	
Ohio State University -Columbus	7,121
University of Cincinnati	3,695
Kent State University -Kent	2,863
University of Toledo	2,402
University of Dayton	2,224
Case Western Reserve University	2,211
Wright State University -Dayton	2,097
Ohio University -Athens	2,013
Miami University -Oxford	1,781
Cleveland State University	1,652
University of Akron -Akron	1,391

#### **PENNSYLVANIA (WESTERN)**

Carnegie Mellon University	6,198
University of Pittsburgh -Pittsburgh	3,815