

"ISM At A Glance"

Prepared by Sharon Messmore

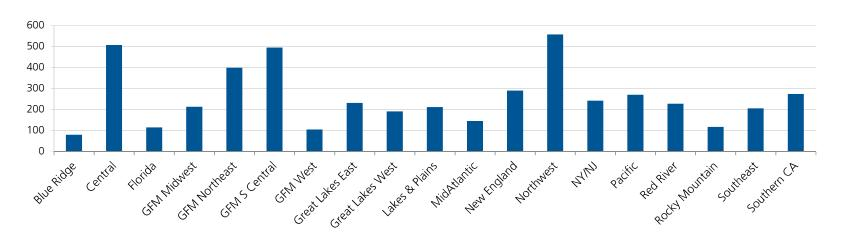
June 2016

### NATIONAL SUMMARY

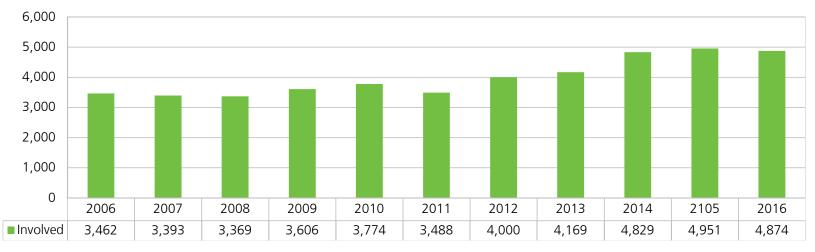


All data from the 2016 Annual Field Report, "Internationals Involved"

### NUMBER OF INTERNATIONALS IN INTERVARSITY PER REGION



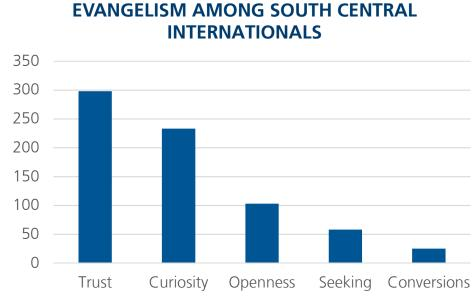
### 10 YEAR TREND IN OVERALL INTERNATIONAL INVOLVEMENT



### **SOUTH CENTRAL CLUSTER**



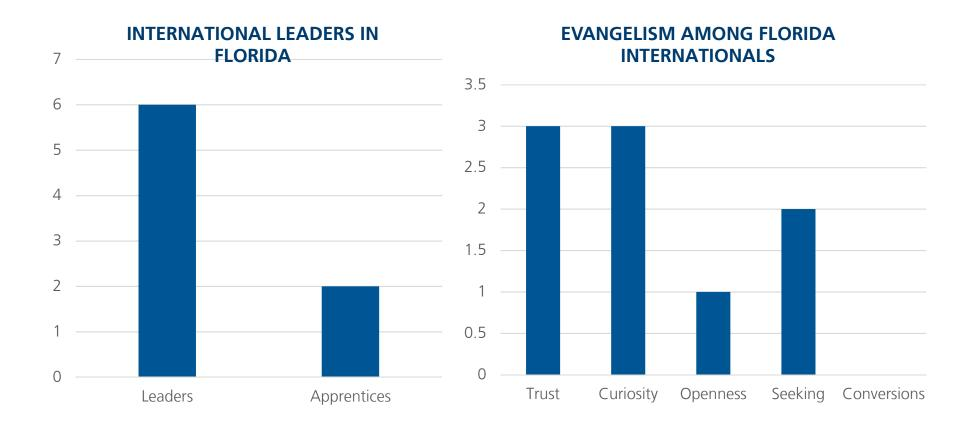






Total Intls in Region (from 1,000+ schools)	196,625	
Total Students in InterVarsity in Cluster	11,077	
Total Intls in InterVarsity in Cluster	1,134 (<1%)	
% Total Intls in Cluster / % Students in IV	<1%	10%
# of Chapters in Region	267	
# of Chapters with 5+ ISM activity	45 (17%)	





# FLORIDA (CONTINUED)



### ISM 5-Year Trend in Florida



Total Intls in Region (from 1,000+ schools)	30,423	
Total Students in InterVarsity in Region	1,265	
Total Intls in InterVarsity in Region	115	
% Total Intls in Region / % Students in IV	<1%	9%
# of Chapters in Region	41	
# of Chapters with 5+ ISM activity	7 (17%)	

## InterVarsity Chapters with 5+ Internationals Involved Fiscal Year 15-16

School	Chapter	2016	2015	% Chg.
Florida Institute of Technology	IVCF	46	46	0%
Florida State Univ.	UNDRGRAD	18	9	100%
Univ. of South Florida	IVCF	13	4	225%
Univ. of Tampa	IVCF	9	4	125%
Rollins College	IVCF	7	9	-22%
Univ. of Central Florida	South Asian Fellowship	5	2	150%
Eckerd College	IVCF	5	7	-29%
Eastern Florida State College – Melbourne	IVCF	<5	5	
Hillsborough Comm. College	IVCF	<5	7	
Johnson & Wales Univ. FL	IVCF	<5	11	

# FLORIDA (CONTINUED)



Schools with 1,000+ internationals, data from the 2015 Open Doors report on Educational Exchange

#### **FLORIDA**

University of Florida	6,148
University of South Florida -Tampa	4,077
University of Miami	3,492
Florida International University	3,483
Florida State University	2,404
Florida Institute of Technology	2,383
University of Central Florida	2,128
Miami-Dade College	1,975
Embry-Riddle Aeronautical University	1,118
Nova Southeastern University	1,110
Valencia College	1,087
University of Tampa	1,018