

"ISM At A Glance"

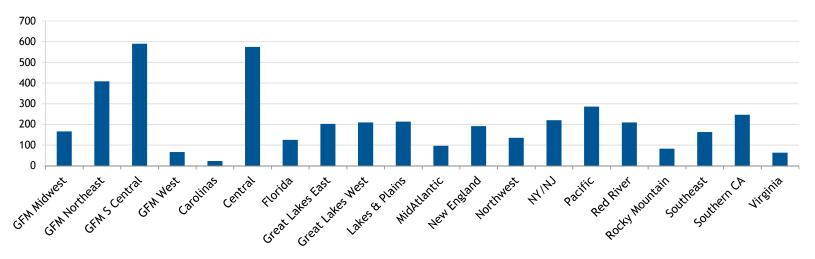
Prepared by Sharon Messmore
June 2017

NATIONAL SUMMARY



All data from the 2017 Annual Field Report, "Internationals Involved" and 2017 AFR ISM Extension

NUMBER OF INTERNATIONALS IN INTERVARSITY PER REGION



10 YEAR TREND IN OVERALL INTERNATIONAL INVOLVEMENT



TOP 20 SCHOOLS



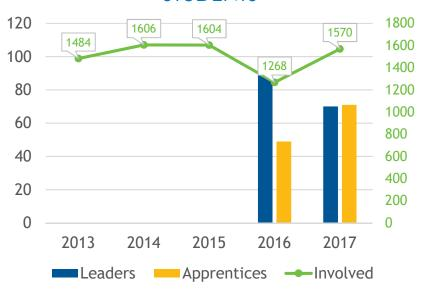
Schools with 1,000+ internationals, data from the 2016 Open Doors report on Educational Exchange

School		State	Internationals	
1	New York University	NY	15,543	
2	University of Southern California	CA	13,340	
3	Arizona State University	AZ	12,751	
4	Columbia University	NY	12,740	
5	University of Illinois-Urbana Champaign	IL	12,085	
6	Northeastern University	MA	11,702	
7	University of California -Los Angeles	CA	11,513	
8	Purdue University -West Lafayette	IN	10,563	
9	Boston University	MA	8,455	
10	University of Washington	WA	8,259	
11	Michigan State University	MI	8,256	
12	University of Texas -Dallas	TX	8,145	
13	Pennsylvania State University	PA	8,084	
14	University of Michigan -Ann Arbor	MI	7,630	
15	University of California -San Diego	CA	7,556	
16	Univeristy of California -Berkeley	CA	7,313	
17	Indiana University -Bloomington	IN	7,159	
18	Ohio State University -Columbus	OH	7,117	
19	Carnegie Mellon University	PA	7,051	
20	University of Minnestoa -Twin Cities	MN	7,037	

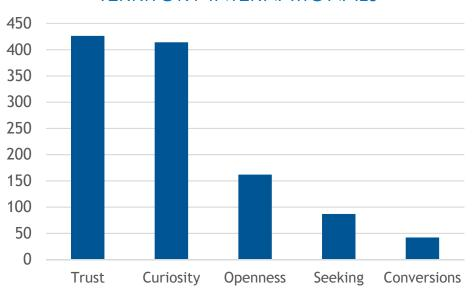
CENTRAL TERRITORY



CENTRAL TERRITORY INTL STUDENTS



EVANGELISM AMONG CENTRAL TERRITORY INTERNATIONALS



Total Intls in Region (from 1,000+ schools)	140,333		
Internationals as Percentage of all InterVarsity Students	10.9%		
Number of Chapters with 5+ ISM activity /Total Chapters	82 /349		

GREAT LAKES WEST

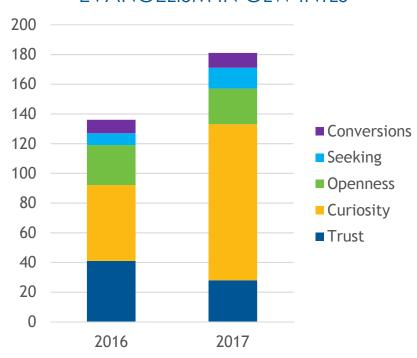


GLW REGION INTL STUDENTS



Total Intls in Region (from 1,000+ schools)	60,095		
Internationals as Percentage of InterVarsity Students	9.6%		
Number of Chapters with 5+ ISM activity /Total Chapters	15 /55		

EVANGELISM IN GLW INTLS



GREAT LAKES WEST (CONTINUED)



Schools with 1,000+ internationals, data from the 2016 Open Doors report on Educational Exchange *denotes the presence of an InterVarsity chapter

ILLINOIS

122111013	
*University of Illinois-Urbana Champaign	12,085
*Illinois Institute of Technology	5,362
*Northwestern University	5,062
*University of Illinois -Chicago	4,558
*University of Chicago	3,869
*Southern Illinois University -Carbondale	2,170
*DePaul University	2,037
*Northern Illinois University	1,627
University of Illinois -Springfield	1,413
*School of the Art Institute of Chicago	1,280
Loyola University Chicago	1,063
INDIANA	
*Purdue University -West Lafayette	10,563
*Indiana University -Bloomington	7,159
*Indiana University/Purdue University at	
Indianapolis	2,366
University of Notre Dame	1,271
*Indiana State University	1,210

InterVarsity Chapters with 5+ Internationals Involved Fiscal Year 16-17

School	Chapter	2016	2017	% Chg.
Illinois Institute of Technology	IVCF	3	14	366.7%
Indiana State Univ.	IVCF	3	6	100%
Indiana U/Purdue Univ Ft. Wayne	ISM	9	16	77.8%
-Knox College	IVCF	7	3	-57.1%
Lake Forest College	IVCF	3	5	66.7%
Northwestern Univ.	AAIV	15	7	-53.3%
Purdue Univ Northwest	IVCF	20	12	-40%
Purdue Univ West Lafayette	INTL	17	24	41.1%
Rose-Hulman Institute of Technology	IVCF	6	8	33.3%
School of Art Institute of Chicago	ARTS	9	8	-11.1%
Southern Illinois Univ Carbondale	IVCF	26	40	53.8%
Southern Illinois Univ Edwardsville	IVCF	3	9	200%
Univ. of Chicago	AAIV	3	9	200%
Univ. of Illinois - Chicago	UIC ISM	9	11	22.2%
Univ. of Illinois - Urbana	Illinois InterVarsity	26	8	-69.2%
Univ. of Illinois - Urbana	ICF	11	9	-18.2%
TOTAL # OF 5+ CHAPTERS		11	15	36.4%